
Name:

All About ENERGY

Everyday Energy

Where do you see energy in the following pictures?






b)

Inertia Zoom Ball!

Materials:

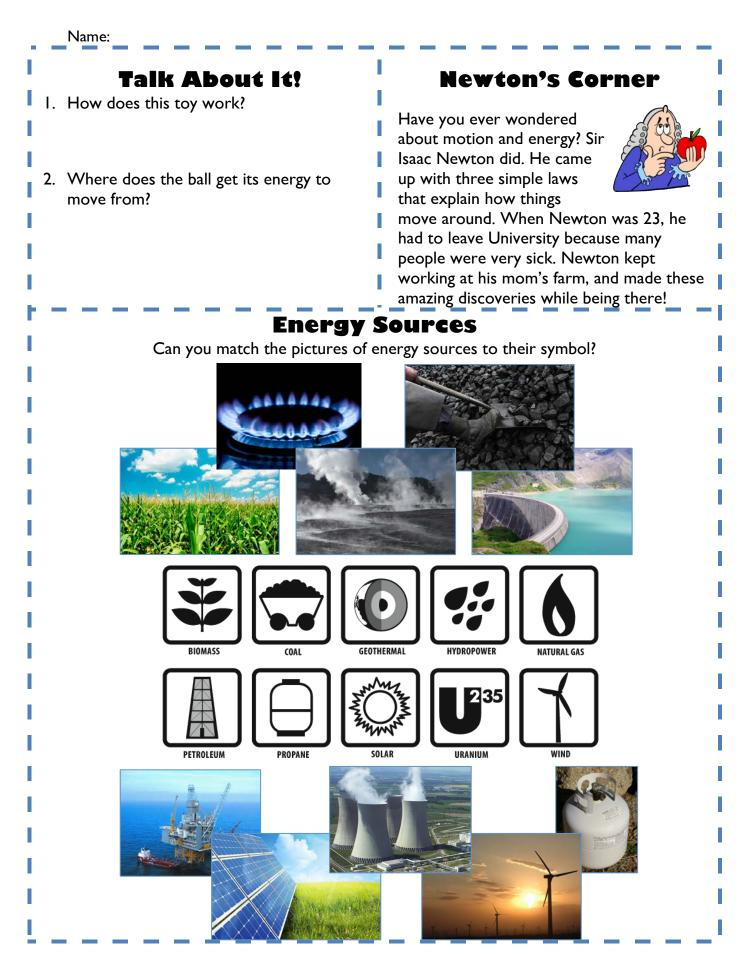
- Scissors
- Two 2L Plastic Bottles
- Masking Tape
- Coloured Paper and Ribbons (for decoration)
- Two 12-foot strings
- Straws (for handles)



d

Instructions:

With a grown-up's help, cut the bottoms from two soda bottles.
Tape the bottles end to end so they form a football shape. Decorate the bottles, if you'd like!
Thread the two strings through the necks.
The pieces of straw into a circular pattern to make two handles at each end. Now, zoom!



Source: Hauser, Jill. Gizmos & Gadgets. Charlotte: Williamson Publishing Co., 1999. Print.